MARCH 2022

Financial Forum

MFA's Diversified Multi-asset Class Fund

Peter Urbanc, CEO



Executive Summary – MFA DMAC

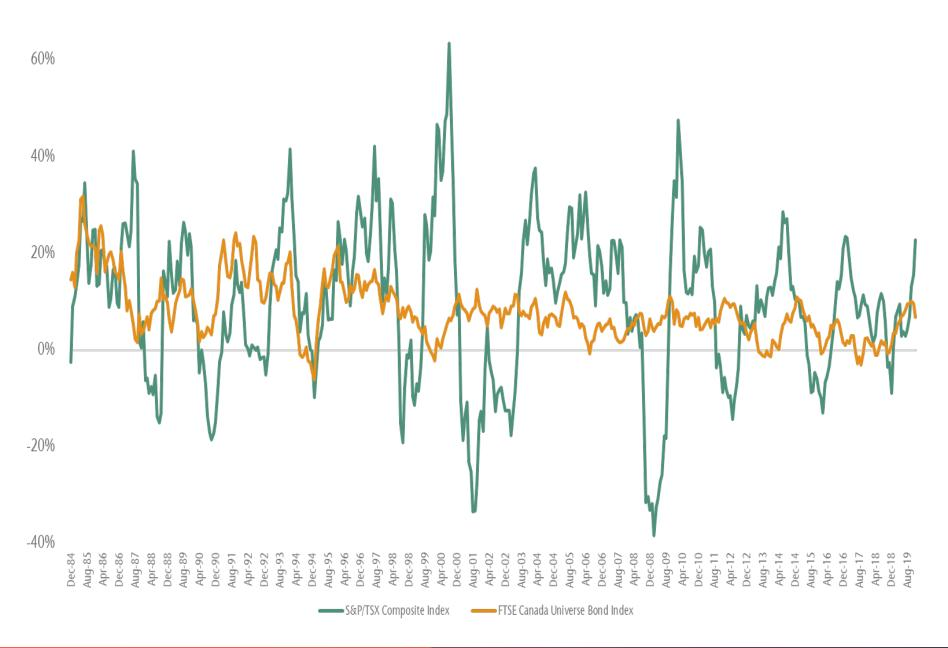
- MFA is offering a new **optional** investment vehicle intended for **long-term** investments by BC local governments ("LGs"): The Diversified Multi-asset Class pooled investment fund ("DMAC")
- In order to support long-term capital growth and reduce certain risks, MFA endorses the ability for well-suited LGs to invest a portion of reserves into a professionally-managed global portfolio of stocks, bonds and alternative assets
- A multi-asset class portfolio can offer superior risk-adjusted returns and can enhance some risk characteristics of a fixed-income only reserves portfolio as long as the time horizon for the investment is truly long-term in nature
- The DMAC Fund <u>is not</u> appropriate <u>for all</u> LGs. While MFA will help educate and support LGs, <u>LGs will need to do their own due diligence</u> before investing. LGs are considered professional investors by Canadian securities regulators
- In addition to strict on-boarding requirements to ensure suitability prior to entering into the Fund, investments are limited to either 25% or 10% of 'Total Cash & Investments' dependent upon a LG's population



Investing in DMAC: The Importance of Thinking Long Term

Year over year investment returns are more volatile for stocks vs. bonds





Asset class diversification reduces volatility and increases risk-adjusted returns





RBC Global Asset Management PH&N Institutional



ESG integration and SRI: DMAC is a low carbon footprint fund

ALL Strategies in the DMAC are managed using ESG integration

Taking concrete actions for 20+ years



Fully integrated ESG (environmental, social & governance)

- A+ grade on all assessed modules in 2020 UN Principles of Responsible Investment (UN PRI)*
- Developed Approach to Climate Change




Active Stewardship


- Founding member, former Chair CCGG (Canadian Coalition for Good Governance)
- Climate Action 100+
- 30% Club Investor Group
- Proxy voting focus: Gender & CEO/Chair separation



Client-driven solutions and reporting

- Long history of SRI & Fossil Fuel Free investment capabilities¹
- Integrated ESG reporting for clients & consultants





^{*}As part of the paid annual membership services, the PRI evaluates signatories' approaches to the Principles based on its assessment methodology. Once the responses are assessed, all indicator scores are aggregated and modules are assigned a performance band (from A+ down to E). Our firm's full transparency report as one of over 2,000 signatories can be found here: RBC GAM PRI Transparency Report. Our firm's full private Assessment Report from the UNPRI is available upon request..



¹ Began offering SRI strategies in 2002 and Fossil Fuel Free strategies in 2016.

What is ESG?

A detailed definition

Ε

Environmental

- Climate change
- Sustainability
- Air & water pollution
- Water scarcity
- Biodiversity and habitat protection
- Site rehabilitation

S

Social

- Human rights
- Community impact
- Health & safety
- Child and forced labour
- Human Capital: Employee engagement/productivity

G

Governance

- Board independence
- Board accountability
- Executive compensation
- Shareholder rights and voting
- Anti-corruption



3 out of 8 of the DMAC strategies use a Fossil Fuel Free screen

Fossil fuel free exclusionary framework

	Fossil Fuel Free
No companies directly involved in extracting, processing or transporting coal, oil or natural gas	
No companies included in 'The Carbon Underground 200'*	✓
Excludes pipelines and railways	✓
Environmental, Social, Governance (ESG) integration	✓

^{*}The Carbon Underground 200™ identifies the top 100 coal and the top 100 oil and gas publicly-traded reserve holders globally, ranked by the potential carbon emissions content of their reported reserves.



The DMAC is a Socially Responsible Fund

A low carbon footprint fund with over 94% of assets meeting the FFF definiton

Asset Class/Strategy	Target Exposure	FFF	FFF Content
Short Core Plus Bonds	15%	×	~90%
Multi-Asset Global Credit	10%	×	~90%
Fixed Income	<u>25%</u>		
Canadian Equities	10%	×	~70%
Canadian Low Volatility Equities	5%	\checkmark	100%
Global Equities	24%	✓	100%
Global Low Volatility Equities	11%	×	~90%
Emerging Market Equities	10%	\checkmark	100%
<u>Equites</u>	<u>60%</u>		
Core Real Estate	5%	×	>90%
High Yield Mortgages	5%	×	>90%
Infrastructure - Renewables	5%	×	100%
<u>Alternatives</u>	<u>15%</u>		

- The Fund will align with a shared focus among BC's local governments on ESG and climate change considerations
- All components of the Fund will be managed under the UN's Principles for Responsible Investing and incorporate broad ESG considerations into the investment process
- DMAC will be a low carbon fund with a significant portion of the asset classes employing a strict Fossil Fuel Free (FFF) screen. An estimated 94% of the underlying funds are currently invested in FFF entities - as defined by most local governments

RBC Global Asset Management PH&N Institutional



DMAC Structure

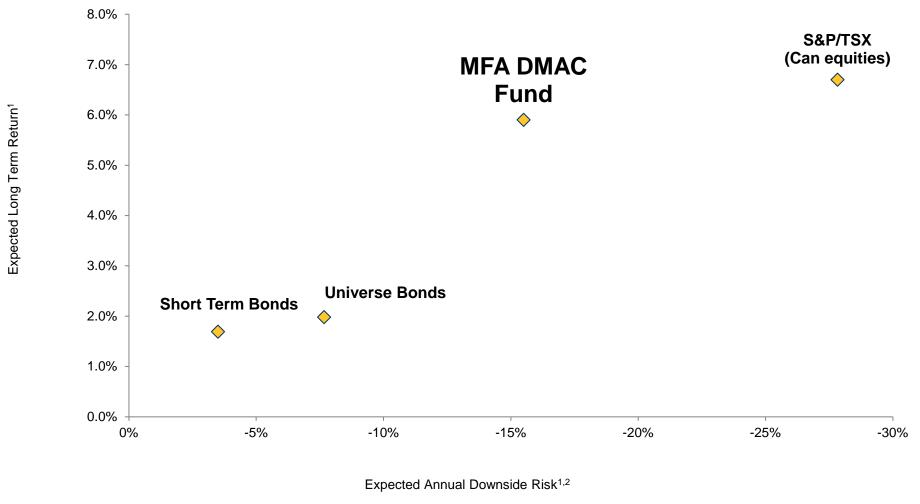
DMAC aims to provide global diversification and optimize risk-adjusted returns

Asset Class/Strategy	Asset Class/Strategy Characteristics	Exposure Range *	Expected Return Range	Expected Annual Volatility	Expected Annual Downside Risk
Short & Universe Bonds	 Key source of stability and modest income Tactical management of multi-sector-credit and illiquidity 	5.0% to 15.0%	2.0% to 2.3%	2.3% to 4.3%	-3.0% to -7.5%
Multi-asset Global Credit	 Diversified global exposure to investment grade and sub-investment grade credit Not benchmark driven, providing more flexible approach to credit markets 	5.0% to 15.0%	4.0% to 5.0%	9.3%	-18.7%
Canadian & Global Equities	 Actively managed fundamental equities Significant component of portfolio return Large global component reduces exposure to concentrated Canadian markets 	20.0% to 40.0%	5.6% to 6.4%	14.3% to 17.0%	-25.0% to - 27.8%
Low Volatility Equities	 Reduce risk embedded in traditional equity allocations Typically resilient in drawdowns but trail in strong up-markets 	10.0% to 20.0%	5.1% to 5.8%	11.0% to 11.7%	-15.5% to - 16.4%
Emerging Market Equities	 Exposure to faster growing emerging markets Increases portfolio expected return 	5.0% to 8.0%	7.6%	23.3%	-33.9%
Alternatives	 High Yield Mortgages, Real Estate, and/or Infrastructure Funds are being considered Strong risk-adjusted returns that are less correlated with equities and low volatility 	10.0% to 20.0%	5.8% to 6.0%	1.7% to 9.6%	-13.4% to - 13.9%

^{*} MFA is currently refining the asset allocation parameters - these ranges are preliminary. The Fund Manager will have latitude to operate within approved ranges by asset class to allow for tactical asset allocation decisions and rebalancing.

MFA Diversified Multi Asset Class Fund

Meaningful increase in expected return and risk vs short term bonds



¹ Refer to appendix for modelling assumptions and disclosures. ² CVaR95 which represents the expected loss during the worst 5% of return outcomes. Representative Data Series: Short Term Bonds (FTSE Canada Short Term Overall Bond Index), Universe Bonds (FTSE Canada Universe Bond Index), S&P/TSX (S&P/TSX Composite Index). Hypothetical performance analyses are for illustrative purposes only and there is no guarantee that hypothetical returns or projections will be realized

Change in risk profile: Introducing Equities into a LG's Investment Portfolio

The impact of investing 20% of "City A's" existing portfolio into a global stock portfolio is shown below. This is a conservative illustration of the increased volatility of introducing the DMAC Fund, as that DMAC will have lower risk characteristics than a 100% global stock portfolio.

	<u>City A</u> Current Portfolio	<u>City A</u> Adjusted Portfolio w/ 20% Equity Exposure
	(Portfolio Size: \$1.7B)	(Portfolio Size: \$1.7B)
Expected Annual Return (\$ / %)	\$36.0M (2.12%)	\$50.2M (2.95%)
Volatility**	+/- \$30.8M (1.81%)	+/- \$55.7M (3.27%)
Avg. Max. Drawdown†	-\$15.1M (-0.89%)	-\$42.0M (-2.47%)
VaR (99%) (~1 in 100)	-\$70.3M (-4.14%)	-\$157.7M (-9.27%)
Worst Drawdown◊ (~1 in 2,000)	-\$101.9M (-5.99%)	-\$249.7M (-14.69%)

10-year investment horizon. ** 1 standard deviation; ~67% of the time actual returns are +/- x from the expected return. † Calculated by running 2,000 simulations across 10 years and finding the worst annual peak-to-trough decline by scenario, the average is then taken across those 2,000 scenarios. ♦ Of the 2,000 simulations the worst drawdown; theoretically a 1 in 2,000 scenario.

Investment Policy Update

A Board or Council-approved Investment Policy must allow for long-term investing before investing in the DMAC. MFA is available to help adapt your Investment Policy to meet this requirement. Example of language that can be added to your existing policy:

Long-term Portfolio (10 years+)

After first ensuring adequate short & mid-term liquidity, if [position assigned responsibility for financial administration, (i.e. Chief Financial Officer, etc.)] identifies monies not needed for 10 years or longer they may request [Council/Board] acknowledge those monies as "long-term: 10 years+" and suitable for investments with long investment horizons. If funds have been designated as "long-term: 10 years+" the [position assigned responsibility for financial administration, (i.e. Chief Financial Officer, etc.)] may invest those monies in:

- Any MFA Pooled Investment Fund created specifically for investment of long-term reserves; or
- Section 183 investments with a minimum long-term credit rating of A-.

MFA constructs its *long-term* Pooled Investment Funds as a stand-alone Funds with appropriate diversification, risk and return characteristics for long-term investing requirements. As such, these Funds do not apply to concentration, credit or other investment policy limits described elsewhere in this Policy.

It is typical for multi-asset class Funds to exhibit volatile performance in the short-to-mid term, but with overall positive results over the long-run. Risks which cause performance fluctuation for multi-asset class funds include but are not limited to equity, interest rate, and credit risks. It is [name of local government]'s intent to hold long-term fixed income investments to maturity. It is the [name of local government]'s intent to hold perpetual long-term MFA Funds for 10 years or longer — in alignment with but redeemed prior to future obligations.

For the purposes of assessing performance of the long-term portfolio (10 years+), quarterly returns will be evaluated on a rolling three, four, and five-year basis versus a suitable benchmark.

Subscriptions and Redemptions

Subscribing to the Fund

• Investor may decide to make a lump sum investment or 'dollar-cost average' into the Fund. Both strategies have merit. MFA and PH&N can help you assess the pros and cons of both approaches. Subscriptions will be settled T+2.

Redeeming from the Fund

• LGs need a redemption plan in mind as the initial long-term holding period approaches. In many cases, the DMAC can be viewed as a permanent long-term component of one's portfolio and "earmark" DMAC holdings to a new set of spending initiatives after the initial long-term holding period has expired. If the DMAC funds are needed in the near future, a redemption plan will mitigate adverse short-term investment value fluctuations. Undertake smaller structured drawdowns in advance of your needs. Redemptions will be settled T+30+3 (33 days)

Redemption Restriction

• The DMAC will hold illiquid investments which necessitate imposition of a redemption period of up to 3 years. In the case of emergency need for funds prior to the expiration of the long-term holding period, and especially if a redemption is of a significant size, MFA and PH&N will consider the circumstances and will likely allow early redemptions which must be structured in a way to not adversely impact other DMAC participants

Summary

Preservation of capital through diversification of investments into the broadest selection of asset categories possible, and picking the right exposures within those categories, should be the main priority for local government investors. If the investments are not needed until well into the future, in the current market environment, the purchasing power of short dated bonds and deposit investments are being diminished over time – as inflation is higher than the expected returns on those investments.

Cash flow forecasting is critical to the analysis process which supports the ability and accuracy of matching investments with future requirements. A well-designed cash flow forecast can support a longer-term investment horizon and improve risk-adjusted returns.

MFA's DMAC Fund is professionally designed for LG reserves not needed for 10 years or longer at very low cost (33 bps all-in annual fees). Among the biggest risks involved in buying the DMAC fund is the risk of a LG selling the Fund earlier than originally anticipated (and crystalizing losses during a downturn). Managing expectations and educating all stakeholders on volatility will be key to limiting bad outcomes. Segregation or "earmarking" of suitable long-term reserves along with continuous education should limit divestment of holdings at inopportune times. Whether due to accounting practices, or from the actual performance of the Fund, higher than normal volatility should be expected. While MFA cannot dictate how LGs manage their investment process and practices, MFA will require evidence of staff and council discourse about the potential short-term volatility of the DMAC Fund and the intent to hold on to it for the long term.

Investment best practices call for a **Council-approved Investment Policy** to guide risk tolerance and the **Objectives** of an investment portfolio. MFA has sample policies and expertise to assist in this area.



Chief Executive Officer

Shelley Hahn

Chief Services Officer

Kyle Derrick

Credit & Economic Analyst

Karen Kerr

Vice President, Institutional Portfolio Manager

Andrew Sweeney

Vice President, Institutional Portfolio Manager

peter@mfa.bc.ca

shelley@mfa.bc.ca

kyle@mfa.bc.ca

kkerr@phn.com

asweeney@phn.com

(250) 419-4760

(250) 419-4763

(250) 419-4762

(604) 408-6224

(604) 408-6073